# **Chapter 1: Pre-Registration**

In order to provide students with a fair opportunity to enroll in Law classes, registration at Columbia Law School is assigned by a course lottery in accordance with the *Faculty* <u>Resolution on the Allocation of Scarce Instructional Resources</u>. Class assignments are made on the basis of student preferences submitted through Pre-Registration.

This chapter provides step-by-step guidance to the Pre-Registration process including course selection, using <u>LawNet</u> to submit your preferences, information on how the lottery works and special instructions on Pre-Registering for Professional Responsibility, Legislation and Regulation and Negotiation Workshop.

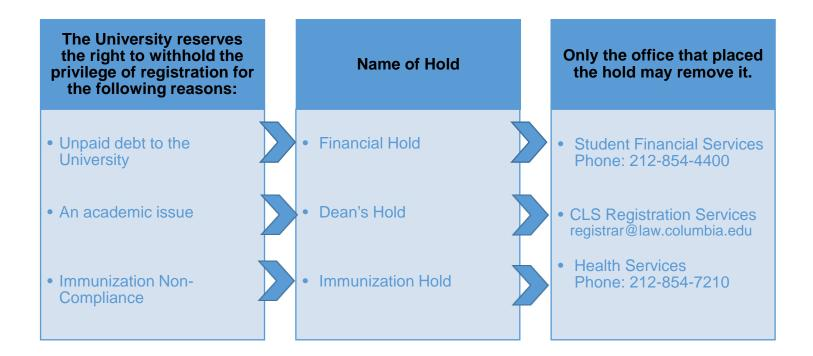
### In This Chapter

- 1. Registration Holds
- 2. Choosing Courses
  - Curriculum Guide
  - Course Evaluations
  - Degree Requirement Status (DRS) Report
- 3. How to Pre-Register
  - Adding Courses
  - Identifying Primary and Alternate Choices
  - Adding Primary and Alternate Choices
  - How the Lottery works
  - Strategies for Ranking Course Selections
- 4. Negotiation Workshop Pre-Registration
- 5. Professional Responsibility (PR) Pre-Registration
- 6. Legislation and Regulation (LegReg)Pre-Registration
- 7. Next Steps
  - Pre-Registration Records
  - Lottery Results
  - Waitlists
  - Exam Schedules
  - Add/Drop
- 8. Overview of Registration Timeline
- 9. Registration Checklist
- 10. Pre-Registration Drop-in Hours

# 1. Registration Holds

Before Pre-Registration begins ensure that you do not have any holds on your student account as these can prevent you from participating in Pre-Registration.

Check your hold status via <u>Student Services Online (SSOL)</u>, where you will find guidance on the three types of holds that will prevent Pre-Registration when placed on a student's record:



#### **Choosing Courses** 2.

The first step in Pre-Registration is to identify the courses you might want to take.

NOTE: please review the course types that are included and excluded from Pre-Registration:

Included	Excluded
<ul> <li>Lectures and Seminars         <ul> <li>Unless one of these exceptions</li> </ul> </li> </ul>	<ul> <li>Clinics and Externships</li> <li>Courses that require instructor permission</li> <li>Foundation Courses</li> <li>Journals and Moot Court</li> <li>Non-law Courses</li> <li>Non-regularly scheduled class registrations         <ul> <li>Major/Minor Writing</li> <li>LLM Writing Project</li> <li>Supervised Research</li> <li>Supervised Experiential Study</li> <li>Teaching Fellow</li> <li>Unpaid Faculty Research Assistant</li> </ul> </li> </ul>

There are three tools that you can utilize to identify courses of interest to you:

- > Curriculum Guide
- Course Evaluations
- Degree Requirement Status (DRS) Report

#### Curriculum Guide $\geq$

Up-to-date course information can be found in the Law School's online Curriculum Guide. To find courses, you can search using a range of criteria:

Course level Ο

0

- Instructor
- Course type
- Day and time 0
- Method of Evaluation 0
- Area of Study 0

- Writing Credit New course
- 0 Instructional Format (hybrid or online) 0

NOTE: To conduct a course search, you must select at least one criterion in addition to Semester.

0

0

Once you perform a search you have two options for saving the course information:

- Create an Excel spreadsheet, by clicking the "Download Search Results" button. This will download course title, instructor, schedule, type, points, semester, and number.
- Create a list of "Favorite Courses", by clicking the hearts next to the course title (this requires you to log in at the prompt). You can then click the 'My Favorite Courses' to produce the list of courses you have saved, which will include course descriptions and method of evaluation in addition to the information downloaded in the Excel spreadsheet. You will also be able to access this information in LawNet when you add courses to your Pre-Registration choices.

Found 22 courses.		
Currently Searchi	na Bv:	
Curriculum Levels: Upperclass		Fall , Area of Study: Constitutional Law , Start Time: 7
AM , End Time: 9 PM		
CLEAR ALL FILTERS	DOWNLOAD SEARCH RESULTS	

Advanced Constitutional Law: Separation of Powers

L6476 / Upperclass / Lecture / Constitutional Law



### Course Evaluations

Reviewing student evaluations of the courses taught in previous semesters can help you identify courses of interest to you. Course Evaluations can be found under "*Course Evaluation Reports*" under the Student Services menu in <u>LawNet</u>.

ourse Evaluation Reports	
	🔄 print this pag
The form below allows you to browse through past course evaluations. You can select a particula generate evaluation reports or provide a query for all terms.	ar term for which you wish to
Note that you do not have to complete all fields. In the "Course Number" field, you can search by "L6108" The results will yield all sections. If you have selected a "School Year/Term" typing in a f will present a list of course name containing those letters.	
Find Evaluation Reports	
Find Evaluation Reports           School Year/Term:         Any <ul> <li>Fall</li> <li>Spring</li> <li>January</li> <li>Summer</li> </ul>	
School Year/Term: Any V Fall Spring January Summer	
School Year/Term: Any  Fall Spring January Summer Course Number:	

Once you search for courses of interest, you will see a list of all courses that meet the search criteria you set:

### **Course Evaluation Reports**

Back to	<u>search</u>			
Section	Term	Location/Day-Time	Instructor(s)	View Report
Section 1	18F	GRHL 102a, T : 4:20 PM - 6:10 PM		Q View Report
Section 1	18F	GRHL 105, TR : 9:10 AM - 10:30 AM		<u>View Report</u>

When you click on "View Record", you will be able to choose the evaluation statistics and/or students comments:

### **Course Evaluation Reports**

ection	Term	Location/Day-Time	Instructor(s)	View Report
ction 1	18F	GRHL 102a, T : 4:20 PM - 6:10 PM		Q <u>View Report</u>
				View Statistics
oper-Ye	ar Courses	3		See View Comments
ction 1	18F	GRHL 105, TR : 9:10 AM - 10:30 AM		Q View Report
				View Statistics
oper-Ye	ar Courses	6		<b>View Comments</b>

2 records found, displaying all records.

### > Degree Requirement Status (DRS) Report

JDs should also review their Degree Requirement Status (DRS) Report in LawNet.

This report allows you to see:

- ✓ Number of points taken and those outstanding for completion of the JD
- ✓ Number of points counting toward the specific limits:
  - Law School points
  - Non-regularly scheduled classes
    - Service as a Teaching Fellow
    - o Moot Court
    - o Journals
    - Supervised Research
    - Research Assistant
    - Externship Fieldwork
    - Non-Law School points
  - Clinics and externships
  - Faculty Directed Reading Groups
- ✓ Requirements that have been completed, are in progress or outstanding
  - Major Writing
  - Minor Writing
  - Experiential Credit
  - Professional Responsibility
  - Legislation and Regulation (Class of 2021 and thereafter)

Students pursuing a dual degree should note that the DRS does not currently track their degree requirements and should discuss with <u>Robert Ford</u>, Associate Director of Academic Counseling, their academic progress and plans.

## 3. How to Pre-Register

Pre-Registration is NOT *time sensitive.* You can change your selections at any time during the Pre-Registration period:

- 2Ls and 3Ls: Monday, July 27 at noon Monday, August 10, at noon.
- LLMs: Friday, July 31 at noon Monday, August 10, at noon.

### > Adding Courses

Once you log into LawNet, select 'Pre-Registration' under the 'Registration Services' menu and you will see this screen:

Pre-Registratio	n	ø
	PreRegistration for <b>Fall 2020</b> is available from	묩  print this page
	You are not currently preregistered for any classes for Fall .  Add Course  Pre-Registration Main Page	

To begin Pre-Registration click on "Add Course".

You will then have three options for identifying courses to add to your Pre-Registration choices:

- > Browse all available courses this will show you all the fall 2020 courses;
- Add from My Favorites this will show you all the fall 2020 courses you identified as your favorites in the Curriculum Guide
- Search courses this enables you to reproduce the search functionality of the Curriculum Guide.

Whichever search mode you utilize, the results will be presented in alphabetical order (note: the name of all seminars start with an 'S.' prefix):

gistration				
	Pr is available from	reRegistration for	Fall 2020	굡) print
Browse All Avai Add from "My Fa	avorites"			Y Preregistration for Fall
	Offered in the Fall :			
ourses Offered in	:he Fall 2019:		Start New Sear	rch Refine Search Criteria
View All A I		IJKLMN	O P Q R S	TUVWXYZ etc.
Advanced C	onstitutional Law: Sepa	ration of Powers, L6	476	
Section 1 3.0	TBA., TR: 1:20 PM - 2:40		Monaghan, Henry Pau	4 🔎 🔟 🄌
Section 1 3.0	TBA., <u>MVV</u> : 1:20 PM - 2:4	40 PM	Fagan, Jeffrey A.	💠 🔎 🛍 🄌
Section 1 2.0	amily Law: Pre-Nups, Pr <u>TBA, W</u> : 6:20 PM - 8:10		Hennessey, Patricia	
	Add	to Pre-Reg	istration	
	Vie	ew Course E	Description	
	V	iew Course	Evaluation	

To add a course to your Pre-Registration selection, click on the green plus button and you will see this screen:

		is avail	able from		 	
			Courses you :	are currently preregistered for Fall		
Add a	New Choice		0001000 900 0			
Add a		egal Theory, Law a		, , , , , , , , , , , , , , , , , , ,	 	*

### Identifying Primary and Alternate Choices

The Lottery will try to register you for up to 15 points of academic credit (notwithstanding the Clinics, Externships, permission courses and Journals into which you have been accepted) and you can pre-register for multiple courses up to these maximums:

- 3Ls and LLMs can pre-register for up to 6 primary and 6 alternate courses
- 2Ls can pre-register for up to 8 primary and 8 alternate courses

To determine which of your courses you should list as a primary course and which you should list as an alternate course, take note of the key difference in their function for the purpose of the Lottery:

Can the Lottery	Primary Course Choice	Alternate Course Choice
register me?	$\checkmark$	$\checkmark$
waitlist me?		*

Because you will not be waitlisted for an alternate class, you should consider the following for identifying an alternate course choice:

- You are interested in taking the alternate course if no seat is available in your primary choice class.
  - ✓ For example, perhaps there are two courses in a particular subject area which would enable you to achieve the same goal but you would only want to take one of them at this time.
  - ✓ You can list the course you might prefer as your primary choice and then list the other course as an alternate.
- Your alternate course choice is another section of the same course you have identified as a primary choice.
  - ✓ For example, in the fall 2020 semester there are multiple sections of:
    - Corporations (2 sections)
  - ✓ If you want to increase your chance of being able to take one of these courses, you can list the section you would most prefer to take as a primary choice and the other section as an alternate.

- Your alternate course choice is scheduled to meet at a time that overlaps with your primary course choice.
  - Perhaps you have identified two courses of interest which meet at the same time.
  - ✓ You cannot register for both
  - ✓ You can list the course you might prefer as your primary choice and then list the other course as an alternate.

### Adding Primary and Alternate Choices

Having added one primary course choice to your Pre-Registration selection as described on Page 8, you can continue to add primary and alternate courses up to the limits based on your class standing:

- 3Ls and LLMs can pre-register for up to 6 primary and 6 alternate courses
- 2Ls can pre-register for up to 8 primary and 8 alternate courses

### Primary course choices:

- To add click on the green plus button to add a new course
- To change the order of priority of a primary choice click on the course box and drag it above or below other classes on your Pre-Registration List

### Alternative course choices:

- *To add* click 'add alternative' option in the primary course box
- To change the order of priority of an alternate choice click "delete" to remove the course from the relevant primary course choice and add it to a different primary course choice by clicking "add alternate".

		——— Courses you are currently preregistered for Fall	· · · · · · · · · · · · · · · · · · ·	
🛟 🛛 Add a New	Choice			
Primary:	African Legal Theory, Law a	nd Development		
edit 1. add alternativ	e L6211 -1 Points: 3.0	<u>TBA., T</u> : 4:20 PM - 7:10 PM	Ssekandi, Francis	🔎 🛍 🄌
		Yre-Registration Main Page		
		★ Pre-Registration Main Page		
Add a New C	noice	Pre-Registration Main Page		
	<mark>hoice</mark> African Legal Theory, La			
Add a New C		aw and Development	Ssekandi, Francis	<i>P</i> 🛍
Primary:	African Legal Theory, La	aw and Development <u>TBA., T.</u> : 4:20 PM - 7:10 PM		🔎 🚺 w/update Sections f

You can continue to add, move, and delete primary and alternate course choices until the close of Pre-Registration. At that time, your Pre-Registration choices will be finalized and you can access the record through <u>LawNet</u>.

### How the Lottery Works

The Lottery was established by the Faculty of Law <u>Resolution on the Allocation of Scarce</u> <u>Instructional Resources</u> and all students are encouraged to familiarize themselves with these rules.

Simply stated, the Lottery assigns class registrations on the basis of student preference and class standing (i.e. 2L, 3L, or LLM), along with a randomly assigned Lottery number. However, the picture becomes more nuanced when we look at the multiple steps that make up the entirety of the process.

There are four possible outcomes for each of the steps identified below:

- A student is registered in their primary choice and not waitlisted for their alternate choice;
   OR
- A student is waitlisted for their primary choice and registered for their alternate choice;
  - OR
- c) A student is waitlisted for their primary choice and not registered for their alternate choice because no seats are available;
   OR
- d) A student is neither registered nor waitlisted for their primary or alternate choice because the student has been registered for a higher ranked course that meets at the same time.

In order to optimize the possible outcomes for each student, each primary and alternate course for which a student Pre-Registers is considered by the Lottery.

Lottery Step	Students	Lottery Action
1	LLMs	<ul> <li>The Lottery tries to assign a first choice course to LLM students.</li> <li>Each course has approximately one third of its available seats reserved for LLM students for the purposes of the lottery.</li> <li>LLM students are assigned a first choice depending on their randomly assigned lottery number, the order in which the lottery considers each random number, and the preferences of other LLM students.</li> </ul>
2	LLMs	<ul> <li>The Lottery tries to assign a second choice class to LLM students, reversing the order in which students' random numbers are considered.</li> <li>If a student was considered first in Step 1 they will be considered last in Step 2.</li> </ul>

### **REGISTRATION SERVICES HANDBOOK**

Lottery	Students	Lottery Action
Step		
3	3Ls	<ul> <li>The Lottery tries to assign a first choice course to 3L students.</li> <li>Each course has approximately two thirds of its available seats reserved for JD students for the purposes of the lottery.</li> <li>✓ 3L students are assigned a first choice depending on their randomly assigned lottery number, the order in which the lottery considers each random number, and the preferences of other 3L students.</li> </ul>
4	3Ls	<ul> <li>The Lottery tries to assign a second choice class to 3L students, reversing the order in which students' random numbers are considered.</li> <li>✓ If a student was considered first in Step 3 they will be considered last in Step 4.</li> </ul>
5	2Ls	<ul> <li>The Lottery tries to assign a first choice class to 2L students.</li> <li>This is based on the randomly assigned number, the expressed preferences of other 2L students, and the number of JD-reserved seats that have not been assigned to 3L students.</li> </ul>
6	LLMs	<ul> <li>The Lottery tries to assign a third choice class to LLM students, again reversing the order in which students' random numbers are considered.</li> <li>✓ If a student was considered last in Step 2, they will be considered first in Step 6.</li> </ul>
7	3Ls	<ul> <li>The Lottery tries to assign a third choice class to 3L students, again reversing the order in which students' random numbers are considered.</li> <li>✓ If a student was considered last in Step 4, they will be considered first in Step 7.</li> </ul>
8	LLMs	<ul> <li>The Lottery tries to assign a fourth choice class to LLM students, again reversing the order in which students' random numbers are considered.</li> <li>✓ If a student was considered last in Step 6, they will be considered first in Step 8.</li> </ul>
9	3Ls	<ul> <li>The Lottery tries to assign a fourth choice class to 3L students, again reversing the order in which students' random numbers are considered.</li> <li>✓ If a student was considered last in Step 7, they will be considered first in Step 9.</li> </ul>
10	2Ls	<ul> <li>The Lottery tries to assign a second choice class to 2L students, reversing the order in which students' random numbers are considered.</li> <li>✓ If a student was considered first in Step 5 they will be considered last in Step 10.</li> </ul>

### **REGISTRATION SERVICES HANDBOOK**

Lottery	Students	Lottery Action
Step		
11	2Ls	<ul> <li>The Lottery tries to assign a third choice class to 2L students, again reversing the order in which students' random numbers are considered.</li> <li>✓ If a student was considered last in Step 10, they will be considered first in Step 11.</li> </ul>
12	2Ls	<ul> <li>The Lottery tries to assign a fourth choice class to 2L students, again reversing the order in which students' random numbers are considered.</li> <li>✓ If a student was considered last in Step 11, they will be considered first in Step 12.</li> </ul>
13	LLMs 3Ls 2Ls	<ul> <li>The Lottery then tries to assign classes to LLM, 3L, and 2L students in rotating class-standing order, each time reversing the order in which the random number is considered.</li> <li>LLM and 3L students will continue to be considered for the 6 primary and 6 alternate classes listed.</li> <li>2L students will continue to be considered for the 8 primary and 8 alternate classes listed.</li> <li>The Lottery will assign available registrations up to 15 points and waitlists places for all additional courses.</li> </ul>
14	All other students	The Lottery tries to assign classes to Non-degree students.
Final	All	<ul> <li>The lottery revisits all classes to assess unassigned seats. Students are registered in these classes solely on the basis of the randomly assigned lottery number and in a randomly assigned order of consideration (i.e. without regard to class standing).</li> <li>Possible outcomes in this final step:</li> <li>Unassigned seats reserved for LLM students will be distributed to JD and Non-degree students who have pre-registered for the classes, but waitlisted because of the quota conflict. This can result in a 2L being registered ahead of a 3L student; AND</li> <li>Unassigned seats reserved for JD students will be distributed to LLMs and Non-degree students who pre-registered for the classes and were waitlisted because of the quota conflict.</li> </ul>

Note: The Lottery tries to assign up to 15 points, but students are not guaranteed to be registered for this many points. The actual number of points for which any individual student will be registered by the Lottery will depend upon:

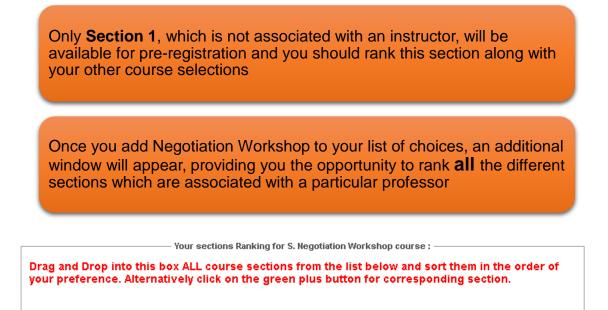
- a) Availability of seats in the student's chosen classes;
- b) Time conflicts among the student's chosen classes;
- c) The number of points for which students will be registered once accepted into clinics, externships, permission courses, and journals.
- > Strategies for Ranking Course Selections

Because an individual student's chance of being registered for any individual class is dependent upon both the randomly assigned lottery number AND the expressed preferences of other students, no lottery outcome is guaranteed and so you should focus on what is in your control:

In your control	What you can do
Your interests	Prioritize the classes in the order of their importance to you.
Seminars	Consider prioritizing some seminars over lectures, because seminars are typically capped at 18 students so there are fewer available seats.
Mix it up	Do not solely pre-register for seminars; add lecture classes to your selections thus increasing your chance of getting into your chosen courses.
High demand classes	Review the list of courses that are typically in high demand and rank them higher in your order of preferences.
Alternates	<ul> <li>Utilize the alternate course selection feature:</li> <li>✓ This will give you a second opportunity in each Lottery step to be registered in a course of interest.</li> <li>✓ If your primary choice is full, you can be registered for your alternate if there are seats AND be waitlisted for your primary choice.</li> <li>✓ Remember that you will never be waitlisted for an alternate course.</li> </ul>
Time conflicts	<ul> <li>Minimize time conflicts between your primary choices because you will not be registered or waitlisted for any choice if it conflicts with a higher ranked course for which you are registered or waitlisted.</li> <li>Try to place time-conflicting classes as alternates to each other.</li> </ul>
Sections	Sections of the same course are treated as separate courses, so you can list all the sections in your pre-registration choices if you wish. This gives you a greater chance of taking a course that is important to you.
Pre- and Co- Requisites	<ul> <li>You cannot not be registered for a course if you do not have the necessary requisites.</li> <li>✓ Only the instructor can provide a waiver to requisites.</li> <li>✓ If you receive a waiver, write to registrar@law.columbia.edu and Registration Services will add the course to your Pre-Registration list.</li> </ul>

# 4. Negotiation Workshop Pre-Registration

There are multiple sections of Negotiation Workshop which all meet at the same time. To ensure students have the best chance of registering for one of these sections, the Pre-Registration process is slightly different.



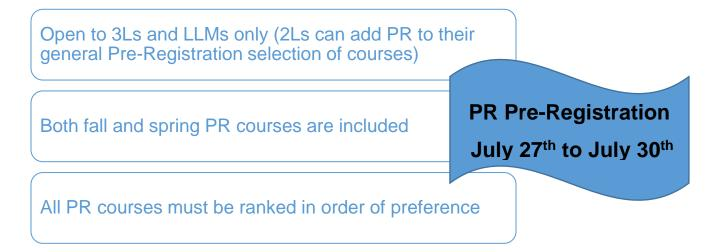
L8115 -	Points: 3.0	<u>TBA , F.</u> : 10:00 AM - 1:00 PM	Fowler-Williams, Mavis	P 🔟 🈢
S. Neg	otiation Worksł	ıop		
L8115	Points: 3.0	<u>TBA., F.</u> : 10:00 AM - 1:00 PM	Greenberg-Kobrin, Michelle	🔎 🔟 🄌
S. Neg	otiation Worksł	ıop		
L8115	Points: 3.0	<u>TBA , F.</u> : 10:00 AM - 1:00 PM	Jansenson, Dina	🔎 🔟 🄌
S Neg	otiation Worksł	юр		
0.1104				
L8115	Points: 3.0	<u>TBA , F.</u> : 10:00 AM - 1:00 PM	Rabinowitz, Steven	P 🛍 🄌
L8115	Points: 3.0 otiation Worksł		Rabinowitz, Steven	P <u> </u>
L8115			Rabinowitz, Steven Serviansky, Daniel Stern	<ul><li>&gt; • • •</li><li>&gt; • • •</li></ul>
L8115 S. Neg L8115	otiation Worksł	<b>төр</b> <u>ТВА., Е.</u> : 10:00 АМ - 1:00 РМ	· · · · · · · · · · · · · · · · · · ·	> 11 ¢

Once you have confirmed the order in which you want to prioritize each section, you can then save your sections ranking:

	L8115 -	Points: 3.0	<u>TBA , F.</u> : 10:00 AM - 1:00 PM	
6.	S. Negot	iation Workshop		🔎 🛍 🄌
Ŭ.	L8115	Points: 3.0	<u>TBA , F.</u> : 10:00 AM - 1:00 PM	
			Save Sections Ranking Cancel	

# 5. Professional Responsibility (PR) Pre-Registration

Because Professional Responsibility (PR) is a graduation requirement for JD students and necessary for LLMs who want to take the NY Bar Exam, there is a special lottery for PR.



Pre-Registration for PR is NOT *time sensitive:* you can change your selections at any time during the Professional Responsibility Pre-registration period

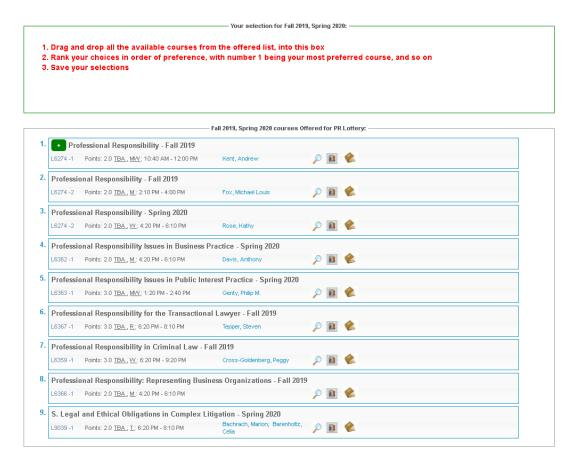
Step One:

Log in to LawNet

Select "PR Lottery" under the "Registration Services" Menu Rank all PR courses (fall and spring) in order of your preference

Step Two:

Once you select 'PR Lottery' under the 'Registration Services' menu in <u>LawNet</u>, you will see all the PR courses for fall 2020 and spring 2021. Rank all PR courses in the order of your preference and then save your choices:



Note: If you have been accepted into a clinic, externship, or permission course, ensure that you place any conflicting sections of PR at the lowest place on your ranking.

The results of the PR Lottery will be released at noon on Friday, July 31st.

- You will be able to adjust your general Pre-Registration choices on the basis of the PR Lottery result.
- You will be able to change your PR registration during Add/Drop.

2Ls can add Professional Responsibility to their general Pre-Registration selection of courses

# 6. Legislation and Regulation Pre-Registration

Because Legislation and Regulation (LegReg) is a graduation requirement for JD students there is a special lottery for LegReg.

Open to 2Ls	LegReg Pre-Registration July 27 <sup>th</sup> to July 30 <sup>th</sup>
Both fall and spring LegReg courses are inclu	uded
All LegReg courses must be ranked in order preference	of

Pre-Registration for LegReg is NOT *time sensitive:* you can change your selections at any time during the Legislation and Regulation Pre-registration period

Step One: Log in to LawNet

Select "Legislation and Regulation Lottery" under the "Registration Services" Menu Step Two:

Rank all LegReg courses (fall and spring) in order of your preference Once you select 'Legislation and Regulation Lottery' under the 'Registration Services' menu in <u>LawNet</u>, you will see all the LegReg courses for fall 2020 and spring 2021. Rank all 4 LegReg courses in the order of your preference and then save your choices:

	– Your selection for Fall 2019, Spring 2020: –					
2	. Drag and drop all the available courses from the offered list, into thi . Rank your choices in order of preference, with number 1 being your . Save your selections					
	Fall 2019, Spring 2020 courses O	ffered				
	Legislation and Regulation, sec 1 – Fall 2020	P 🔟 🔌				
	Legislation and Regulation, sec 2 – Fall 2020	▶ ■ ◆				
	Legislation and Regulation, sec 1 – Spring 2021	P 🗎 🄌				
	Legislation and Regulation, sec 2 – Spring 2021	» • •				

The results of the LegReg Lottery will be released at noon on Friday, July 31st.

- You will be able to adjust your general Pre-Registration choices on the basis of the LegReg Lottery result.
- You will be able to change your LegReg registration during Add/Drop.

# 7. Next Steps

### > Pre-Registration Record

The record of your Pre-Registration choices is stored in the Pre-Registration module in <u>LawNet</u>.

### Lottery Results

The Lottery will try to register you for up to 15 points of academic credit. The fall 2020 results will be published in LawNet on Tuesday, August 25.

The results will include the classes for which you are registered and the classes for which you are waitlisted. You will also see your position on these waitlists.

### > Waitlists

When the Lottery results are published, you will have the option to remove yourself from any waitlists for courses in which you are no longer interested. Because this will help other students better assess their actual waitlist position and give them a better chance of registering for these courses, please be sure to remove yourself from unnecessary waitlists.

### Exam Schedule

A tentative exam schedule will be published by the end of Add/Drop.

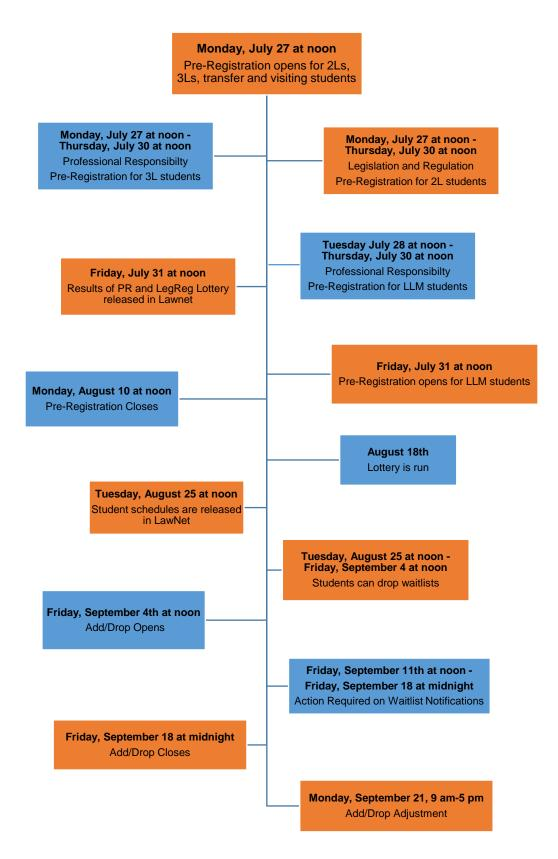
### > Add/Drop: Friday, September 4-Friday, September 18

During the Add/Drop period, students can:

- Drop classes in which they are registered
- Register for classes, or add themselves to a waitlist
- Register for:
  - o supervised research
  - experiential projects
  - o teaching assistantships
  - o research assistantships
  - o writing credits
- Cross-Register for other Columbia University classes

Note: Due to the change in semester start dates, cross-registration for NYU Law classes will be not be offered for fall 2020.

# 8. Registration Timeline



# 9. Pre-Registration Checklist

# 2L

- •Clear Holds
- Review Handbook
- •Make Course Selections
- •Pre-Register for up to 8 primary and 8 alternate courses
- •Pre-Register for Legislation and Regulation

# 3L

- •Clear Holds
- Review Handbook
- •Make Course Selections
- •Pre-Register for for up to 6 primary and 6 alternate courses
- •Pre-Register for Professional Responsibility (PR)

# LLM

- •Clear Holds
- Review Handbook
- •Make Course Selections
- •Pre-Register for Professional Responsibility (PR) (optional: for students taking the NY Bar Exam)
- •Pre-Register for up to 6 primary and 6 alternate courses

# **10. Pre-Registration Zoom Drop-in Hours**

Registration Services will host Zoom drop-in sessions starting Monday, July 27 from 12 noon - 2pm (EST). These sessions will continue throughout the pre-registration period on the following days and times:

- Monday to Thursday from 12 noon 2pm (EST)
- Please log in to Zoom with the following credentials:

Join Zoom Meeting <a href="https://columbiauniversity.zoom.us/j/91707233499">https://columbiauniversity.zoom.us/j/91707233499</a>

Meeting ID: 917 0723 3499 One tap mobile +16468769923,,91707233499# US (New York) +13126266799,,91707233499# US (Chicago)

Dial by your location +1 646 876 9923 US (New York) +1 312 626 6799 US (Chicago) +1 301 715 8592 US (Germantown) +1 253 215 8782 US (Tacoma) +1 346 248 7799 US (Houston) +1 669 900 6833 US (San Jose) Meeting ID: 917 0723 3499 Find your local number: https://columbiauniversity.zoom.us/u/ab8XVsdEtX

Join by SIP 91707233499@zoomcrc.com

Join by H.323 162.255.37.11 (US West) 162.255.36.11 (US East) 221.122.88.195 (China) 115.114.131.7 (India Mumbai) 115.114.115.7 (India Hyderabad) 213.19.144.110 (EMEA) 103.122.166.55 (Australia) 209.9.211.110 (Hong Kong SAR) 64.211.144.160 (Brazil) 69.174.57.160 (Canada) 207.226.132.110 (Japan) Meeting ID: 917 0723 3499

# Handbook Chapters Coming Soon

## Chapter 2: Add/Drop

Including:

- Add/Drop
  - Drop classes assigned by the lottery
  - Register for additional regularly scheduled classes/waitlist seats
  - Add/Drop Adjustment
- Registration for
  - Supervised Research
  - Teaching Assistants
  - Research Assistants
  - Experiential Projects
  - Writing credits: Major Writing, Minor Writing, LLM Writing Project
- Cross Registration at other Columbia University schools
- Managing waitlists
- Changing PR registration 3Ls & LLMs

### **Chapter 3: Exams**